The collapse of megafaunal populations in southeastern Brazil

Marco F. Raczka^a*, Mark B. Bush^a, Paulo Eduardo De Oliveira^{b,c}

(RECEIVED December 2, 2016; ACCEPTED July 5, 2017)

Abstract

Whether humans or climate change caused the extinction of megafaunal populations is actively debated. Caves in the Lagoa Santa provide mixed assemblages of megafauna and human remains; however, it remains uncertain the extent to which humans and megafauna interacted or overlapped temporally. Here we present the first paleoecological record from lowland South America that tracks the decline of megafauna and its ecological implications. We provide a data set for pollen, charcoal, and *Sporormiella*, from two lakes in southeastern Brazil that span the last 23,000 yr. The data showed reduced abundances of *Sporormiella* and an inferred megafaunal population decline that began 18,000 yr ago, with the functional extinction occurring between 12,000 and 11,500 yr ago. Population declines coincided with wet events. The age of the final megafaunal decline is within the range of the first human occupation of the region. Our data are consistent with climate causing the population collapse, with humans preventing population recovery and inducing extinction. We did not observe some of the ecological repercussions documented at other sites and attributed to the megafaunal extinction. Habitat-specific ecological consequences of the extinction add to the heterogeneity of late Pleistocene and early Holocene landscapes.

Keywords: Charcoal; Climate change; Human; Megafauna; Pleistocene; Pollen; Sporormiella

INTRODUCTION

The deglacial period, ca. 22,000-12,500 before present, was a period of rapid change in composition and structure of terrestrial environments that coincided with a major extinction of large mammals (Alroy, 2001; Barnosky et al., 2004; Koch and Barnosky, 2006; Fiedel, 2009; Barnosky and Lindsey, 2010; Villavicencio et al., 2016). At the end of the Pleistocene, ~59 species of megafauna, accounting for 79.6% of animals weighing >44 kg went extinct in South America (Barnosky et al., 2004; Wroe et al., 2004). In fact, the only large herbivore in Brazil that survived this mass extinction event was the tapir (tapirus terrestris) (Steadman et al., 2005). The proportion of megafauna lost from the South America fauna was higher than on any other continent (Bartlett et al., 2016), and the loss of grazers and browsers may have contributed to changes in vegetation cover (Doughty et al., 2016). Representatives of megafauna were major ecosystem engineers crucial for ecosystem functions such as seed dispersal (Janzen and Martin, 1982; Giombini et al.,

2016; Sridhara et al., 2016), reduction of fuel load (Knapp et al., 1999), and nutrient cycling (Feeley and Terborgh, 2005; Doughty et al., 2013). The loss of these animals may have induced transformations in the landscape, including the formation of no-analog communities (Gill et al., 2009), and had repercussions that are still felt today (Owen-Smith, 1987; Doughty et al., 2013).

The cause of the megafaunal extinction has been debated for many decades (e.g., Martin, 1973; Barnosky et al., 2004; Cione et al., 2009; Feranec et al., 2011). Multiple conflicting hypotheses have been proposed ranging from widespread autoimmune diseases (Stevens, 1997) to a meteorite impact that triggered abrupt climatic changes such as the rapid cooling of the Young Dryas Event ca. 12,500 calibrated ¹⁴C years before present (hereafter cal yr BP) (Firestone et al., 2007). The two most widely cited hypotheses are that humans induced the extinction (Martin, 1973; Mosimann and Martin, 1975; Brook and Bowman, 2004; Koch and Barnosky, 2006) or that it was caused by climatic changes (Coltorti et al., 1998; Cione et al., 2003). Of these causes, extraterrestrial impact (Firestone et al., 2007) seems the least likely (Kerr, 2007), and the other three need not be mutually exclusive. A modern analog to megafaunal loss is perhaps found in the decline of amphibians that results from the effects of human-induced

^aDepartment of Biological Sciences, Florida Institute of Technology, Melbourne, Florida 32901, USA

^bDepartment of Sedimentary and Environmental Geology, Institute of Geosciences, University of São Paulo, São Paulo 05508-080, Brazil

^cDepartment of Botany, The Field Museum of Natural History, Chicago, Illinois 60605, USA

^{*}Corresponding author at: Department of Biological Sciences, Florida Institute of Technology, Melbourne, Florida 32901, USA. E-mail address: mraczka2009@my.fit.edu (M.F. Raczka).

habitat loss (Stuart et al., 2004), climate change, and chytridiomycosis (Kilpatrick et al., 2010). Although it can be argued that all three of these agents of population decline are the product of human activity, it is the synergy of these different forces that is detrimental to a wide range of amphibian species. Such ecological synergy weighing on the megafaunal populations was suggested by Diamond (1989). More recently, a multiproxy approach study carried out in Patagonian Chile also identified warm wet conditions coincident with human presence as synergistic causes for the extinction of the Pleistocene megafauna (Metcalf et al., 2016; Villavicencio et al., 2016).

Although the extinction of the megafauna is welldocumented globally, most studies conducted in South America have been limited to descriptions of undated fossil remains (Cartelle and Hartwig, 1996; Dantas et al., 2005, 2011; Hubbe et al., 2007; Lopes et al., 2009; Weinstock et al., 2009; Ghilardi et al., 2011; Lima-Ribeiro et al., 2013; Villavicencio et al., 2016). Despite the importance of the investigations carried out in Brazil, most studies have focused on the latest survival of taxa, rather than on the ecological aspects and geographic patterns of the extinction. Although well-dated remains are very limited, at least nine megafaunal species are thought to have survived into the early Holocene, such as Catonyx cuvieri, Smilodon populator, Megatherium americanum, and various edentates (Borrero et al., 1998; Long et al., 1998; Neves and Pilo, 2003; Hubbe et al., 2007).

Paleoecological archives are a powerful tool for understanding ecological change. Fossil pollen data can be used to evaluate whether a given community or population underwent compositional or structural changes. Glacial-age sediment records from lakes in southeastern (SE) Brazil suggest that cool and humid forest, rich in *Podocarpus*, *Myrsine*, and Araucaria dominated this area (De Oliveira, 1992; Ledru, 1993; Behling, 1995, 1997a, 1997b, 2002; Ledru et al., 2015). Toward the end of the Pleistocene, warming caused glacial retreat as early as 21,000 cal yr BP in the Andes (Seltzer et al., 2002). In southern Brazil, however, the deglacial period was marked by the replacement of cold forest indicator species with those of warmer systems, a transition that began ca. 16,000 cal yr BP and was largely complete by 11,000 cal yr BP (De Oliveira, 1992; Ledru et al., 1996, 2002). The presence of cold-tolerant taxa at numerous palynological settings in SE Brazil suggested a ~5°C cooling during the late glacial period relative to modern (Barberi et al., 2000; Pessenda et al., 2009); observations consistent with temperature estimates based on noble gas concentrations (Stute et al., 1995). Isotopic data from speleothems collected in Botuverá cave provided the first detailed reconstruction of precipitation change from SE Brazil. These data demonstrated the long-term precessional control of summer (December, January, and February) insolation over precipitation in southern Brazil (Cruz et al., 2006, 2007; Bernal et al., 2016) and suggested that the late glacial period was a relatively wet period, with the early Holocene being drier.

During the termination of the last ice age, no-analog floras were reported from North America, the Andes, and the Amazon basin (Overpeck et al., 1992; Colinvaux et al., 1996; Hooghiemstra and Van der Hammen, 2004; Bush et al., 2005; Cárdenas et al., 2011; Hermanowski et al., 2012; Velásquez-R. and Hooghiemstra, 2013). These combinations of currently allopatric taxa living in sympatry during glacial stages may have reflected no-analog climates (Williams and Jackson, 2007), differential migration rates (Gill et al., 2012), or a general disequilibrium of climate and vegetation change in response to rapid warming (Harrison and Sanchez Goni, 2010; Correa-Metrio et al., 2012).

Sporormiella and megafauna

Ascospores of Sporormiella, a coprophilous fungus that grows and reproduces in the dung of herbivorous animals (Bell, 1983), has been used to assess changes in megafaunal abundance through time (Davis, 1987; Robinson et al., 2005; Davis and Shafer, 2006; Gill et al., 2009; van der Kaars et al., 2017). In modern settings, Sporormiella has been shown to be a reliable proxy for the presence, and to some extent the abundance, of large herbivores (Raper and Bush, 2009; Gill et al., 2013). Comparison among lakes with different levels of usage by livestock activities demonstrated that Sporormiella was a consistent component of surface sediments at locations frequently visited by livestock (Raczka et al., 2016). On longer time scales (>1000 yr), Sporormiella became an important tool for detecting the past presence of large herbivores (Davis, 1987; Davis and Shafer, 2006; Gill et al., 2009). Similarly, extinction events were identified through falling values of Sporormiella (Burney et al., 2003; Gill et al., 2009; Wood and Wilmshurst, 2012). The extinction identified using Sporormiella data is a functional extinction, which is when the animals become so rare as to cease imposing a signal on the landscape, as opposed to a final extinction, which is the death of the last individual. In North America, the consensus was that the Sporormiella decline coincided with the onset of the Bølling-Allerød warm period at ca. 14,000 cal yr BP (Gill et al., 2009), but in the high Andes, researchers found a much earlier decline, first occurring at ca. 21,000 cal yr BP, with local extinction occurring as early as 15,800 cal yr BP (Rozas-Dávila et al., 2016). The two step decline of megafauna in the high Andes was attributed primarily to ecological changes in the environment (Rozas-Dávila et al., 2016).

The collapse of megafaunal populations was linked to the formation of no-analog plant communities (Gill et al., 2009, 2012). Those changes may have come about as a result of altered seed dispersal, fire regimes, or invasions (Janzen and Martin, 1982; Jansen et al., 2012; Giombini et al., 2016).

Here we investigate the megafaunal decline through analysis of fossil *Sporormiella*, pollen, and microscopic particles of charcoal recovered from ancient lake sediments that spanned the time of megafaunal extinction and human arrival in SE Brazil. We seek to answer three questions: (1) Did climate change cause the megafaunal extinction? (2) Was the

decline of *Sporormiella* spores coincident with the formation of no-modern-analog assemblages in the pollen spectra? (3) Did the decline in *Sporormiella* abundance occur before the arrival of humans to the Lagoa Santa region?

STUDY AREA

The Lagoa Santa region is a karstic landscape located in the south of Minas Gerais State, SE Brazil. The climate of the region is primarily controlled by the southern subtropical jet stream and polar air masses (Nimer, 1989). During winter, the dominance of the South Atlantic anticyclone and the absence of the Atlantic polar frontal system result in reduced regional cloud cover and monthly average temperatures ranging from 13°C to 15°C. In summer, regional temperatures rise and cloud cover increases because of the more southerly position of the Intertropical Convergence Zone and deep convection over Amazonia (Marengo, 1995). Summer average temperatures reach 27–28°C. Precipitation is strongly seasonal with ~88% of the 1500 mm annual precipitation falling between November and March (Lucas and Abreu, 2004).

Prior to European colonization in the sixteenth century, the vegetation was dominated by a mosaic of semideciduous forest and cerrado (Warming and Ferri, 1973). The most abundant woody species were Acacia polyphylla (Fabaceae), Astronium fraxinifolium (Anacardiaceae), Cassia ferruginea (Fabaceae), Cedrela fissilis (Meliaceae), Chorisia speciosa (Malvaceae), Hymenaea stilbocarpa (Fabaceae), Protium heptaphyllum (Burseraceae), Tapirira guianensis (Anacardiaceae), Vochysia tucanorum (Vochysiaceae), and, more locally, Caryocar brasiliensis (Caryocaraceae), Qualea grandiflora (Vochysiaceae), and Kielmeyera coriacea (Clusiaceae).

The karst landscape of the Lagoa Santa region has been a target of paleontological and archaeological studies for more than 150 yr, starting with the Danish naturalist Peter W. Lund (Lund, 1844; Cartelle, 1994). This region is rich in caves and sink holes, where bones have been collected, and it continues to be one of the most important locations for paleontological and archaeological studies in South America (Berbert-Born, 2002). The oldest records of human occupation in Brazil (16,000–12,700 yr ago) come from caves within the region (Neves et al., 1999; Neves and Hubbe, 2005; Feathers et al., 2010). The Lagoa Santa region is also distinguished by the vast diversity of paleontological sites with co-occurring megafaunal and human remains (Hubbe et al., 2013). Despite an immense diversity of megafaunal fossils in such a small area, the majority of data are descriptive (Cartelle and Hartwig, 1996; Lessa et al., 1998; Dantas et al., 2005; Cartelle et al., 2008; Marinho Silva et al., 2010). Few quantitative studies assess the landscape (Ghilardi et al., 2011; Pires et al., 2014) or climatic conditions within which these animals lived. Some examples of megafauna recovered from the caves of Lagoa Santa include: Glyptodontidae, Megalonichidae, Mylodontidae, Tapiridae, Tayassuidae, Equidae, Gomphortheriidae, Ursidae, Camelidae, and Megatheridae (Fig. 1) (Dutra et al., 1998). A causal linkage of human megafaunal co-occurrence beyond taphonomic

coincidence or that caves were favored by both entities, has yet to be made.

The lakes on which this study is based, Lake Mares (19°39′46.54″S, 43°59′17.67″W) and Lake Olhos d'Agua (19°38′53.24″S, 43°54′35.24″W), are both shallow, 2.6 m and 3.5 m at the deepest point, respectively. The modern lakes are similar in size, both occupying ~2 km², and are thought to be oligotrophic (De Oliveira, 1992).

MATERIAL AND METHODS

Sediment cores were recovered using a Colinvaux–Vohnout coring rig operated from a floating platform (Colinvaux et al., 1999). The Lake Olhos d'Agua core was collected in 2005 and the one from Lake Mares in 2008. The lithologies of the cores were described, and sediments subsampled for palynological analysis.

Fossil pollen was prepared following standard procedures as described by Faegri and Iversen (1989). An exotic marker, Lycopodium clavatum, was added to calculate pollen concentration (Stockmarr, 1971). A total of 300 pollen grains were counted per sample. Microscopic particles of charcoal and Sporormiella were counted alongside pollen. Every microscopic particle of charcoal >25 µm was tallied. Smaller pieces were not included to minimize the impact of particles that might have broken during chemical preparation. The age of each core was established with 14C (accelerator mass spectrometry) dating performed by Beta Analytic Inc., and the chronology was established using the package Bchron (Parnell, 2016) with statistical program R (R Core Team, 2015). Pollen diagrams were made using Tilia/TiliaGraph version 2.0.41. The detrended correspondence analysis (DCA) was calculated using every taxon found with an abundance greater than 1% of the total pollen sum. The DCA was performed with the R package vegan (Oksanen et al., 2007), and the species evenness calculation was completed using every taxon found, including rare taxa, with the software PAST version 3.11 (Hammer et al., 2001).

RESULTS

Chronologies and lithology

The radiocarbon chronology of Lake Mares and Lake Olhos d'Agua provide inferred rates of accumulation. We found no evidence to suggest a sedimentary hiatus at Lake Mares (Fig. 2); however, a possible hiatus was observed at Lake Olhos d'Agua centered on ca. 14,500 cal yr BP (between 1.61 and 1.59 m core depth).

At Lake Mares, the sediment was characterized by the presence of sandy gray clay (Munsell color 12.5/N) in the basal portion of the core, below 2.22 m. Overlaying these sediments was a black organic clay (5Y 2.5/1) between 2.22 m and 1.4 m. From 1.40 m to 1.0 m depth, the sediments were a sandy gray clay (12.5/N) overlain by a layer of black organic clay from 1.0 cm to 0.4 m (5Y 2.5/1). Between 0.4 m to about

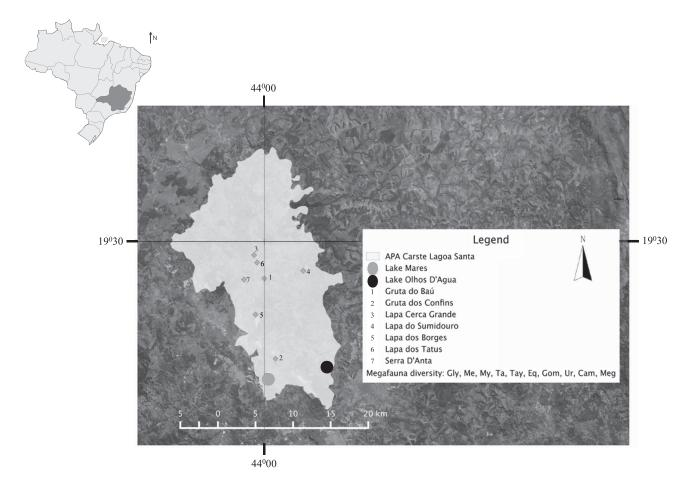


Figure 1. Map of the study area in Minas Gerais state showing the locations of Lake Mares and Lake Olhos d'Agua, as well as the major paleontological sites inside the Lagoa Santa protected area. The diversity of the megafauna found at the sites consists of the following: Glyptodontidae (Gly), Megalonichidae (Me), Mylodontidae (My), Tapiridae (Ta), Tayassuidae (Tay), Equidae (Eq), Gomphortheriidae (Gom), Ursidae (Ur), Camelidae (Cam), Megatheridae (Meg) (Dutra et al., 1998).

0.28 m core depth, a layer of sandy gray clay (12.5/N) was evident. The uppermost 0.28 m of sediment was a brown organic clay (10YR 4/2), which probably reflected the unconsolidated sediment of the modern lake bottom.

The oldest sediment of Lake Olhos d'Agua was a dark-gray clay containing some quartz particles from 1.8 to 1.61 m. Overlying this deposit was a thin layer of fine sand between 1.61 and 1.59 m depth. A layer of black organic clay (2.5Y 2/0) was present between 1.59 and 1.5 m. Overlying this layer was a dark-gray clay (2.5Y 3/D) from 1.5 to 1.16 m. A black organic clay (2.5Y 2/0) formed the remainder of the core.

Pollen records

Lake Mares 2.22 m to 1.4 m (23,500–7200 cal yr BP)

A diversity of arboreal pollen types was found, including the cold-tolerant taxa *Araucaria* and *Podocarpus* (2%–5%). Cerrado forest taxa were represented in this interval by *Myrsine*, Ericaceae, *Protium*, *Alchornea*, Anacardiaceae, Apocynaceae, Arecaceae, Bignoniaceae, *Caryocar*, *Schefflera* (ex *Didymopanax*), *Hedyosmum*, *Ilex*, Melastomataceae, Fabaceae (M), Myrtaceae, *Psychotria*, Rubiaceae,

Sapindaceae, *Sebastiania*, *Symplocos*, and *Vernonia*. The majority of the arboreal pollen types were individually 1%–4% of the pollen sum between 23,500 and 8000 cal yr BP. Among the herbs, Asteraceae (8%–20%), *Eryngium* (6%–13%), Cyperaceae (~16%), and Poaceae (27%–42%) were the most abundant pollen types in most samples. Some terrestrial herbs were represented in low percentages (~1%) (e.g., *Gomphrena*). Aquatic taxa (e.g., Alismataceae, *Eichornia*, *Hyptis*, and *Ludwigia*) were present, generally with percentages below 3%. *Sporormiella* values in this interval were between 6% and 19%, and microscopic particles of charcoal were rare (Fig. 3).

Lake Mares 1.4 m to 0.05 m (ca. 7200 cal yr BP to modern)

During this interval, cold-tolerant taxa, which were previously present in the fossil record, disappear. The most representative taxa from the cerrado forest group were *Alchornea* (5%–11%), Apocynaceae and Arecaceae (5%–7%), *Cecropia* and *Ficus* (2%–13%), and Melastomataceae (~5%). Other arboreal taxa were represented in lesser abundance by *Myrsine*, *Protium*, Anacardiaceae, *Astronium*, *Bastardiopsis*,

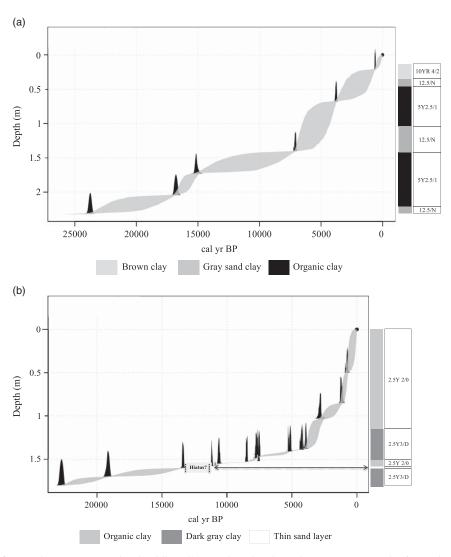


Figure 2. Age model from Lake Mares (a) and Lake Olhos d'Agua (b). The chronology was generated using Bchron (Parnell, 2016), and it was based on the probability density function for all calibrated radiocarbon ages. The stratigraphic descriptions of the sediments include Munsell color values.

Bignoniaceae, *Caryocar*, *Schefflera*, *Hedyosmum*, *Ilex*, Fabaceae (M), Myrtaceae, *Peixotoa*, *Psychotria*, Rubiaceae, Sapindaceae, *Sebastiania*, *Symplocos*, and *Vernonia*. Poaceae was the most abundant pollen type with values between 30% and 40%. Asteraceae, which started this zone with percentages of ~19%, progressively dropped to 14%. Cyperaceae, taken to represent wetland species, fluctuated between 6% and 17%. No other aquatic type exceeded 2%. *Sporormiella* values were between 0% and 3% from the beginning of this interval onward. Microscopic particles of charcoal peaked at ca. 7500 cal yr BP (Fig. 3).

Lake Olhos d'Agua 1.8 m to 1.5 m (23,000–8000 cal yr BP)

The basal sediments of Lake Olhos d'Agua were relatively rich in cold-tolerant arboreal taxa, such as *Podocarpus* (2%–5%) and *Araucaria* (0%–5%). The most representative cerrado forest taxa were *Myrsine*, *Caryocar*, and Myrtaceae

with values greater than 4%. Other arboreal elements with low abundance or that appear later in this interval were *Lithraea*, Fabaceae (M), *Alchornea*, Melastomataceae, Apiaceae, and Arecaceae. Poaceae (as high as 57%) and Asteraceae dominated the herb pollen spectra in this interval. A sample at ca. 17,800 cal yr BP had a spike of Cyperaceae (58%). *Sporormiella* spores were abundant, with values ~15.6% and concentrations up to 4200 spores per cm³ dropping to 0 at ca. 11,500 cal yr BP. Microscopic particles of charcoal, ranging from 25 to 50 μm in size, reached a maximum of ~2000 particles per cm³ ca. 10,500 cal yr BP (Fig. 4).

Lake Olhos d'Agua 1.5 m to 0 (8000 cal yr BP to modern)

Cold-tolerant taxa dropped to values below 2% during this interval. The most abundant cerrado forest taxa were *Caryocar*, Fabaceae (M), Melastomataceae, Urticaceae/




Figure 3. Pollen diagram of the percentage data for the most abundant pollen taxa recovered from the sediments of Lake Mares. A $5\times$ exaggeration is shown for values <5%. Gray silhouettes indicate the cold-tolerant taxa. Total pollen concentration is expressed in grains per cubic centimeter. Detrended correspondence analysis (DCA) axis 1 sample scores plotted against time in units of standard deviation of species turnover. Microscopic particles of charcoal are expressed as percentages of the total pollen sum. H/S index, Shannon index of diversity.

Moraceae, Myrtaceae, and Ilex. Poaceae maintained high abundance, with a slight oscillation between 44% and 51% of the pollen sum. Asteraceae, on the other hand, fluctuated throughout this interval from 5% to 24%. Aquatic taxa were represented only by Alismataceae, which started this interval with values ~3%, dropped to zero, and then increased to ~20% toward modern. *Sporormiella* was recorded in a few samples, but always with values below 2%. Microscopic particles of charcoal became more frequent after 8000 cal yr BP (Fig. 4).

DCA axis 1 versus axis 2

DCA was performed on the percentile fossil pollen data from both lakes. At Lake Mares, DCA axis 1 (eigenvalue 0.215, axis length 1.43) separated the samples from the bottom of the record (Pleistocene), characterized mainly by *Podocarpus*, *Araucaria*, and Ericaceae on the negative extreme of the axis, from samples from the top of the sediment column (Holocene), characterized by *Acalypha*, *Apocynaceae*, *Celtis*, and *Cecropia* on the positive extreme

of the first axis. Axis 2 (eigenvalue 0.09, axis length 1.05) separated the samples in the middle of the sediment record (early Holocene to mid-Holocene), represented by Asteraceae, *Sebastiania*, Poaceae, and Myrtaceae, from those of the Pleistocene.

At Lake Olhos d'Agua, the DCA analysis showed a very similar pattern to that of Lake Mares. Samples scores on axis 1 (eigenvalue 0.238, axis length 1.81) placed the samples from the bottom of the sediment record (Pleistocene) on the negative side of axis 1, with the late Holocene samples at the positive extreme. Just as with Lake Mares, axis 2 (eigenvalue 0.13, axis length 1.56) separated early Holocene and mid-Holocene samples from Pleistocene-aged ones (Figs. 5 and 6).

DISCUSSION

Fossil pollen and *Sporormiella* were well preserved in both of the Lagoa Santa records. The multivariate analysis of the pollen records provided similar results in both lakes (Figs. 3 and 4). The late Holocene samples were seen to differ




Figure 4. Pollen diagram of the percentage data for the most abundant pollen taxa recovered from the sediments of Lake Olhos d'Agua. A 5× exaggeration is shown for values <5%. Gray silhouettes indicate the cold-tolerant taxa. Total pollen concentration is expressed in grains per cubic centimeter. Detrended correspondence analysis (DCA) axis 1 sample scores plotted against time in units of standard deviations of species turnover. Microscopic particles of charcoal are expressed as percentages of the total pollen sum. The gray band represents the possible hiatus in this sediment record.

most strongly from those of the Pleistocene and early Holocene–aged samples. A clear separation of samples was evident based on age and, to a lesser extent, whether samples contained *Sporormiella* spores. DCA axis 1 for both lakes appeared to reflect a gradient of decreasing temperature, separating taxa related to cold climates (Pleistocene) from those of warmer settings (Holocene), whereas axis 2 represented decreasing precipitation (Figs. 5 and 6).

Vegetation change from the last glacial maximum to modern

Both lakes revealed a similar presence of cold-tolerant taxa in the deglacial period. *Araucaria* and *Podocarpus* are regular components of the late-glacial pollen records at both Lakes Mares and Olhos d'Agua. Pollen grains of these genera are not found in the modern Lagoa Santa region and are restricted to high elevations or higher latitudes in Brazil (Fig. 7)

(Behling, 1995, 1997a, 1997b). These taxa are cold-tolerant and their presence suggests a cooling relative to modern of about 5°C. These findings are consistent with data for the downslope or northward expansion of these cold-tolerant taxa in other cerrado settings (Ledru, 1993; Salgado-Labouriau et al., 1997; Barberi et al., 2000). High percentage values of pollen of grasses and herbaceous taxa also suggested the presence of a mosaic of forest and savanna under a relatively cool climate.

Forest elements such as *Araucaria*, *Myrsine*, and *Podocarpus*, and an abundance of Cyperaceae between 23,000 and 12,000 cal yr BP indicated a moister and cooler climate than present. A rapid increase in sedges (Cyperaceae) ca. 17,800 cal yr BP at Lake Olhos d'Agua could represent a falling lake level and a marsh closer to the coring site between ca. 17,800 and 15,600 cal yr BP (Whitney et al., 2011), or it could represent a larger backswamp in response to higher lake level. Given that this period coincides with increased

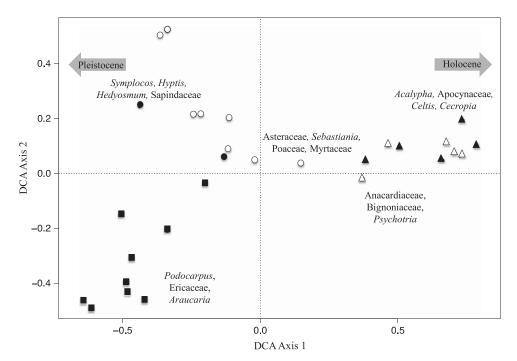


Figure 5. Detrended correspondence analysis (DCA) results of the fossil pollen data of Lake Mares. Closed symbols represent samples with *Sporormiella* presence, and open symbols represent samples in which *Sporormiella* was not recorded. Squares represent samples with Pleistocene ages, circles represent samples with early to mid-Holocene ages, and triangles represent samples with late Holocene ages. Species characterizing the extremes of axes are shown.

precipitation in the Botuverá Cave record, it is likely that the Cyperaceae reflect a marsh expansion because of wetter conditions. It is notable that this event was not represented in the Lake Mares record.

Poaceae and Asteraceae were the most abundant pollen types between 23,000 and 14,000 cal yr BP in both sediment records. Although these elements could have represented savanna grasslands, they were also abundant

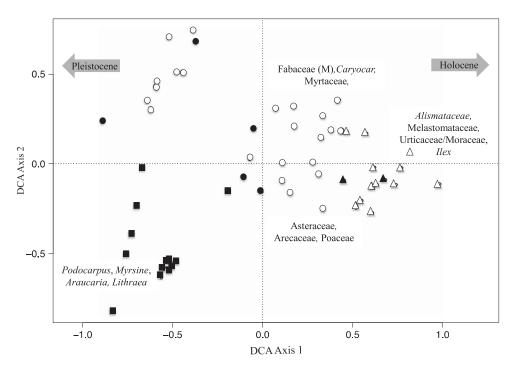


Figure 6. Detrended correspondence analysis (DCA) results of the fossil pollen data of Lake Olhos d'Agua. Closed symbols represent samples with *Sporormiella* presence, and open symbols represent samples in which *Sporormiella* was not recorded. Squares represent samples with Pleistocene ages, circles represent samples with early to mid-Holocene ages, and triangles represent samples with late Holocene ages. Species characterizing the extremes of axes are shown.

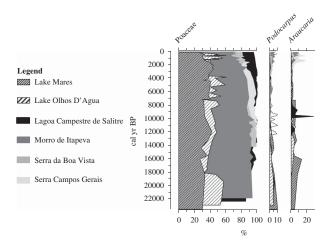


Figure 7. Trends in vegetation cover for sites where pollen records indicate the modern occurrence of *Podocarpus* and *Araucaria*. Note the modern occurrence at higher elevation or higher latitude than the Lagoa Santa sites. The pollen data sets from Lagoa Campestre de Salitre (elevation: 1050 m; mean annual temperature: ~25°C; 19°S, 46°46′W), Morro de Itapeva (elevation: 1850 m; mean annual temperature: 13.6°C; 22°47′S, 45°32′W), Serra da Boa Vista (elevation: 1160 m; mean annual temperature: ~15°C; 27°42′S, 49°09′W), and Serra Campos Gerais (elevation: 1200 m; mean annual temperature: ~16.7°C; 24°40′S, 50°13′W) were downloaded from the Neotoma Paleoecology Database (http://www.neotomadb.org/ [last accessed July 25, 2017]).

components of lake, river, and swamp vegetation (Ledru et al., 2015) and semiopen forests where grasses dominated (Wanderley et al., 2001; Behling, 2002). The persistence of trees coupled with elements indicative of moisture in the Lagoa Santa region indicated conditions moist enough to support woodland, but a declining representation of aquatic indicators suggested a gradual drying of the climate between 19,000 and 11,000 cal yr BP. Floristically, the early Holocene, from ca. 11,700 until 9000 cal yr BP, was very similar to the Pleistocene, with evidence of a mixture of modern cerrado elements (e.g., Alchornea, Caryocar, Ericaceae, and various Anacardiaceae) growing alongside species characteristic of cool mesic forests (e.g., Araucaria, Podocarpus, and Myrsine). Araucaria was almost lost from the Lake Mares record between 16,000 and 14,000 cal yr BP, coincident with a dry oscillation evident in the isotopic record from Botuverá Cave. Araucaria returned to the record as conditions became wetter after ca. 14,000 cal yr BP, and persisted well into the Holocene, only disappearing ca. 8000 cal yr BP. At Lake Olhos d'Agua, Poaceae started to decline at 19,000 cal yr BP and Araucaria was first documented at 18,000 cal yr BP (Fig. 5).

The Holocene portion of both records includes a period of intermittent drought between 8000 and 5000 cal yr BP (Raczka et al., 2013). Cerrado vegetation dominated throughout this period and was maintained as conditions became more consistent and approximated those of modern times post–4000 cal yr BP.

Did climate change cause the megafaunal extinction?

The precipitation and temperature change of the Lagoa Santa region was forced by different external factors. Regional precipitation was driven by changes in north and subtropical Atlantic Ocean circulation (McManus et al., 2004), whereas the cold events structuring vegetation were strongly influenced by incursions of Antarctic air (Garreaud, 2000).

At Lake Olhos d'Agua, *Sporormiella* appears to have begun its decline in abundance by ca. 18,000 cal yr BP. *Sporormiella* fell below the 2% threshold, used by some authors to suggest the extinction of the megafauna (Davis and Shafer, 2006) at 11,160 cal yr BP. At Lake Mares, the initial decline of *Sporormiella* also started 18,000 cal yr BP; however, *Sporormiella* fell below 2% of the pollen sum at 12,000 cal yr BP.

The 2% threshold identifying functional megafaunal extinction was derived for ecosystems of the western United States and applied to paleoecological settings as they transitioned from cold grassland to cool temperate/boreal forest (Robinson et al., 2005; Gill et al., 2009). Unusually among sites where megafaunal extinction has been studied, the Lagoa Santa records lacked any indication of a transition between biomes. Most other records feature a transition from grassland to forest at the time of the megafaunal loss, but at Lagoa Santa it was a remarkably constant occurrence of cool cerrado woodland throughout the deglacial period and early Holocene. Thus, the probability that a major change in pollen production associated with habitat change could complicate the interpretation of the Sporormiella record seems more likely in the temperate rather than tropical settings.

If concentration is used to identify the functional extinction rather than percentage, the Sporormiella levels of the mid-Holocene provide a period when the megafauna are known to be absent and pastoralism has yet to boost herds. Thus, Sporormiella values seen between ca. 9000 and 7000 cal yr BP probably represent a good baseline for a post megafaunal state (Figs. 3 and 4). If those criteria are applied, the extinction would have taken place at ca. 11,600 cal yr BP at Lake Olhos d'Agua, and at ca. 12,000 cal yr BP at Lake Mares. As can be seen, it made little difference whether the 2% threshold of Davis and Shafer (2006) or concentration (spores per cubic centimeter) (Fig. 8) was used to estimate the timing of population collapse. Based on these data, the most constrained dates for the decline in megafaunal population showed that it was initiated by ca. 18,000 cal yr BP, and the functional extinction, or background level associated with the mid-Holocene, was reached between 12,000 and 11,100 cal yr BP (Fig. 8).

These dates were later than the *Sporormiella* decline recorded at Lake Pacucha, Peru, where the herbivore population decline started at ca. 21,000 cal yr BP and the functional extinction was reached at 15,800 cal yr BP (Rozas-Dávila et al., 2016). The Lagoa Santa data were also later than

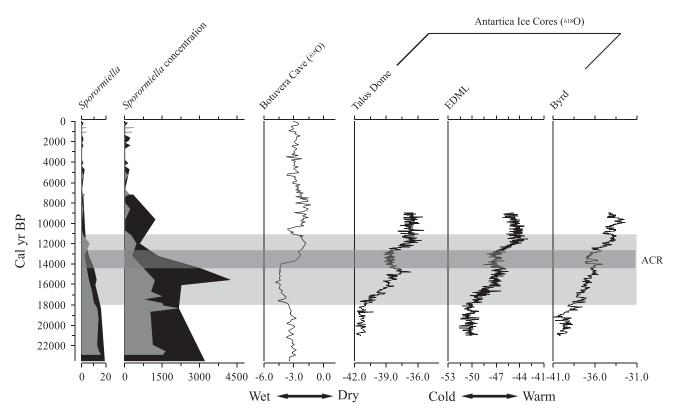


Figure 8. Comparison between *Sporormiella* data (percentage and concentration) from Lake Mares (black silhouette) and Lake Olhos d'Agua (gray silhouette), with Botuvera cave stalagmite ratios of oxygen isotopes and with ice cores from Antarctica (Pedro et al., 2011). Light-gray horizontal bar indicates the interval of *Sporormiella* decline. Dark-gray horizontal bar indicates the Atlantic cold reversal (ACR) episode. EDML, East Antarctic Dronning Maud Land.

those of Appleman Lake, Indiana, where the decline started as early as 16,000 cal yr BP, with extinction inferred at ca. 13,700 cal yr BP (Gill et al., 2009).

The terminal Pleistocene at Lagoa Santa was cooler than modern, and the precipitation probably varied quite markedly. The decline in megafaunal populations coincided with the onset of wetter conditions between 18,000 and 14,000 cal yr BP (Fig. 8). Cooler and moister conditions associated with the Atlantic cold reversal between 14,000 and 12,300 cal yr BP (Cruz et al., 2006; Pedro et al., 2015) (Fig. 8) did not reverse this trend. If populations had survived prior interglacial periods, there must have been equivalent downturns followed by recoveries. In this instance, although the climate should have favored a recovery (i.e., it was moving back toward more glacial conditions), there is no evidence of any increase. Given that this period falls within the window of potential human occupation, we tentatively infer that humans were applying sufficient population pressure by 14,000 yr ago to prevent megafaunal recovery. The warming trend that followed the Atlantic cold reversal is the effective start of the Holocene in many South American climate records (Moreno et al., 2001; Haberzettl et al., 2007; Urrego et al., 2010; Valencia et al., 2010). As observed in Patagonia (Metcalf et al., 2016), the functional extinction of megafauna in the Lagoa Santa region coincided with this warm event.

Was the decline of *Sporormiella* spores coincident with the formation of no-modern-analog assemblages in the pollen spectra?

These data suggested that, at least in this setting, the no-modern-analog assemblages were strongest during cool, wet climates when megafauna were present but persisted in warmer, drier climates after the loss of megafauna. In North America and the Andes, the functional extinction of the megafauna coincided with the establishment of no-analog floras. These communities were formed by the coexistence of cold-tolerant and cold-sensitive arboreal species, which are not currently sympatric. At Lake Mares and Lake Olhos d'Agua, Podocarpus and Araucaria were cold-tolerant taxa whose ranges were extended during the last glacial period. The association of Caryocar, a bat-pollinated tree (Gribel and Hay, 1993) typically found in cerrado ecosystems, with the cold-tolerant taxa, suggested that a landscape configuration with no modern analog existed near Lake Mares and Lake Olhos d'Agua. Unlike the no-analog floras seen in the Andes and North America, where ice-age grasslands gave way to deglacial woodlands, Lakes Olhos d'Agua and Lake Mares supported woodland vegetation throughout the terminal ice age. In the Lagoa Santa settings, the Lake Mares record showed Araucaria and Podocarpus to be part of the system 23,000 cal yr BP, and there were trace amounts of *Caryocar* (Fig. 4).

Large herbivores were probably important ecosystem engineers in such parkland settings, impeding woody regeneration and maintaining open areas (Augustine and McNaughton, 1998; Ripple and Van Valkenburgh, 2010; Bakker et al., 2016). The consequences of the extinction of large herbivores from the landscape and the role that large herbivores might have played on the vegetation remain a puzzle (Doughty et al., 2016). The extinction that took place at the end of the Pleistocene (Young et al., 2016) affected species composition and probably vegetation structure, but the effects of the megafauna extinction may have been more heterogeneous than the previously thought. Although some plant species probably benefited from reduced grazing and trampling (Rozas-Dávila et al., 2016), others might have suffered negative effects from increased competition or reduced seed dispersal. With the loss of dispersers, more clumped distributions of large-seeded species might be expected (Janzen and Martin, 1982). Alternatively, dispersal may have been maintained by humans and small rodents (Guimarães et al., 2008; Iob and Vieira, 2008).

Large mammals are not only seed dispersers, but are voracious predators of seedlings and can profoundly influence recruitment (Wyatt and Silman, 2004). In both our study lakes, the increase of some taxa such as Arecaceae, *Lithraea*, Melastomataceae, *Ficus*, and *Caryocar* were coincident with the final decline of *Sporormiella*, which could reflect the lack of herbivory in the system.

Notably, the cold-tolerant taxa, such as *Araucaria* and *Podocarpus*, survived later into the Holocene than there is evidence of megafauna. The late survival of these cool-mesic forest taxa is not unique to these sites and has been observed at other SE Brazilian locations (De Oliveira, 1992). Lake shorelines may have served as microrefugia for these populations that lingered for a few thousand years before the warmer and drier conditions of the mid-Holocene extinguished them from this region.

Did the decline in *Sporormiella* abundance occur before the arrival of humans to the Lagoa Santa region?

The earliest known occupation of South America by humans is documented at Monte Verde, southern Chile, with a suggested age of 18,500–14,500 cal yr BP (Dillehay et al., 2008, 2015). If these were foundational human populations, the process of colonization might have continued through coastal exploration (Dillehay, 1999) with an unknown rate of spread into the interior. In the Lagoa Santa region, the arrival of humans is contentious as the material that is dated via optically stimulated luminescence provides a range of credible ages ranging from 16,000 to 12,700 cal yr BP (Neves et al., 1999, 2003; Feathers et al., 2010), whereas the oldest ¹⁴C age is ca. 11,500 cal yr BP.

In other ecological records, fire is an abrupt and obvious signature of human presence, especially in systems that do not burn naturally. It has also been suggested that the loss of megafauna resulted in decreased grazing, which led to

increased fuel loads and elevated fire frequency (e.g., Gill et al. 2009). No such abrupt change in fire frequency is evident in the Lagoa Santa records. Microscopic particles of charcoal are present as a rare component in almost all samples from Lake Mares with the most notable increase in charcoal frequency occurring at ca. 7200 cal yr BP (Fig. 4). At Lake Olhos d'Agua, charcoal was absent from the oldest samples, but occurred in all samples after ca. 15,600 cal yr BP (Fig. 5) with a mid-Holocene peak in representation. In the Pleistocene portion of both records, the fire signal was present, but relatively weak, and did not coincide with a major change in vegetation type. The cerrado ecosystem is a naturally dry setting, and fire is a long-term (prehuman arrival) component of the landscape. As species were somewhat fire adapted, the arrival of humans, even if it did increase fire frequency somewhat, would have had less of an ecological effect than in a system that did not burn naturally (Cochrane, 2009). We found no compelling evidence in this system that the loss of megafauna increased fire frequency. Similarly, the growing human presence from ca. 12,000 yr onward may have had ecological impacts that fell within the range of natural disturbance regimes and did not produce a strong signal in the pollen records.

Although a few megafaunal kill sites have been recognized in South America (Bryan et al., 1978; Politis et al., 1995), data are still too scarce to indicate robustly that humans were a significant factor in megafaunal population declines (Prado et al., 2015). Although it is abundantly clear that humans and megafauna coexisted in South America for thousands of years (Neves and Pilo, 2003; Fariña and Castilla, 2007; Hubbe et al., 2007, 2009), we conclude that the initial decline in megafaunal populations was not related to human activity. The final decline at the end of the Pleistocene, however, overlapped with human occupation in the Lagoa Santa region. Our data from the Lagoa Santa region are consistent with the emerging view that megafauna were susceptible to wet intervals, and that population recovery took place from natural lows, but when humans arrived, the synergy of hunting, climate change, and human-altered ecology induced extinction (Cooper et al., 2015; Metcalf et al., 2016; Rozas-Dávila et al., 2016).

CONCLUSION

The paleoecological data gathered from Lake Mares and Lake Olhos d'Agua used fossil *Sporormiella* abundance to infer changes in megafaunal presence and abundance. Megafaunal populations began to decline ca. 18,000 cal yr BP, with a functional extinction occurring between 12,000 and 11,100 cal yr BP. The age interval of our suggested functional extinction overlapped with the oldest human evidence for the Lagoa Santa region, ca. 16,000–12,700 cal yr BP (Feathers et al., 2010). The initial population collapse took place amid a warm, wet interval, and the functional extinction took place in a warming during a relatively dry episode. The unusually stable ecosystems of the Lagoa Santa region held no-analog floras throughout the decline of the megafaunal populations

and even for several millennia after their extinction. The data from Lagoa Santa region were not consistent with parallel studies from North America and the Andes that found the functional extinction of the megafauna to be simultaneous with a marked increase in the abundance of microscopic particles of charcoal and the establishment of novel floras. We suggest a synergistic effect between climate change and humans as the most parsimonious explanation of the failure of megafaunal populations to recover after a climate-induced collapse prior to the Antarctic cold reversal, which was expressed locally as a dry interval. Perhaps the most valuable lessons learned from this study are that the collapse of megafaunal populations did not induce the same results across different ecosystems.

ACKNOWLEDGMENTS

This research was funded by the National Science Foundation (award DEB 1260983) and by grants from FAPESP (Research Foundation of the São Paulo State) through project 04/01321-6, entitled "Human Origins and Its Microevolution in the Americas: A Paleoanthropological View."

REFERENCES

- Alroy, J., 2001. A multispecies overkill simulation of the end-Pleistocene megafaunal mass extinction. Science 292, 1893–1896.
- Augustine, D.J., McNaughton, S.J., 1998. Ungulate effects on the functional species composition of plants communities: herbivore selective and plant tolerance. *Journal of Wildlife Management* 62, 1165–1183.
- Bakker, E.S., Gill, J.L., Johnson, C.N., Vera, F.W.M., Sandom, C.J., Asner, G.P., Svenning, J.C., 2016. Combining paleo-data and modern exclosure experiments to assess the impact of megafauna extinctions on woody vegetation. *Proceedings of the National Academy of Sciences of the United States of America* 113, 847–855.
- Barberi, M., Salgado-Labouriau, M.L., Suguio, K., 2000. Paleovegetation and paleoclimate of "Vereda de Águas Emendadas," central Brazil. *Journal of South American Earth Sciences* 13, 241–254.
- Barnosky, A.D., Koch, P.L., Feranec, R.S., Wing, S.L., Shabel, A. B., 2004. Assessing the causes of Late Pleistocene extinctions on the continents. *Science* 306, 70–75.
- Barnosky, A.D., Lindsey, E.L., 2010. Timing of Quaternary megafaunal extinction in South America in relation to human arrival and climate change. *Quaternary International* 217, 10–29.
- Bartlett, L.J., Williams, D.R., Prescott, G.W., Balmford, A., Green, R.E., Eriksson, A., Valdes, P.J., Singarayer, J.S., Manica, A., 2016. Robustness despite uncertainty: regional climate data reveal the dominant role of humans in explaining global extinctions of Late Quaternary megafauna. *Ecography* 39, 152–161.
- Behling, H., 1995. Investigations into the late Pleistocene and Holocene history of vegetation and climate in Santa Catarina (S Brazil). *Vegetation History and Archaeobotany* 4, 127–152.
- Behling, H., 1997a. Late Quaternary vegetation, climate and fire history from the tropical mountain region of Morro de Itapeva, SE Brazil. *Palaeogeography, Palaeoclimatology, Palaeoecology* 129, 407–422.
- Behling, H., 1997b. Late Quaternary vegetation, climate and fire history of the *Araucaria* forest and campos region from Serra

Campos Gerais, Paraná State (South Brazil). Review of Palaeobotany and Palynology 97, 109–121.

- Behling, H., 2002. South and southeast Brazilian grasslands during Late Quaternary times: a synthesis. *Palaeogeography*, *Palaeoclimatology*, *Palaeoecology* 177, 19–27.
- Bell, A., 1983. Dung Fungi: An Illustrated Guide to Coprophilous Fungi in New Zealand. Victoria University Press, Wellington.
- Berbert-Born, M., 2002. Carste de Lagoa Santa, MG Berço da paleontologia e da espeleologia brasileira. In: Schobbenhaus, C., Campos, D.A., Queiroz, E.T., Winge, M., Berbert-Born, M.L.C. (Eds.), Sítios Geológicos e Paleontológicos do Brasil 1. DNPM/CPRM, Comissão Brasileira de Sítios Geológicos e Paleobiológicos (SIGEP), Brasília, pp. 415–430.
- Bernal, J.P., Cruz, F.W., Stríkis, N.M., Wang, X., Deininger, M., Catunda, M.C.A., Ortega-Obregón, C., Cheng, H., Edwards, R.L., Auler, A.S., 2016. High-resolution Holocene South American monsoon history recorded by a speleothem from Botuverá Cave, Brazil. Earth and Planetary Science Letters 450, 186–196.
- Borrero, L.A., Za, M., Miotti, L., Massone, M., 1998. The Pleistocene–Holocene Transition and human occupations in the southern cone of South America. *Quaternary International* 49/50, 191–199.
- Brook, B.W., Bowman, D.M.J.S., 2004. The uncertain blitzkrieg of Pleistocene megafauna. *Journal of Biogeography* 31, 517–523.
- Bryan, A.L., Casamiquela, R.M., Cruxent, J.M., Gruhn, R., Ochsenius, C., 1978. An El Jobo mastodon kill at Taima-taima, Venezuela. *Science* 200, 1275–1277.
- Burney, D.A., Robinson, G.S., Burney, L.P., 2003. Sporormiella and the late Holocene extinctions in Madagascar. Proceedings of the National Academy of Sciences of the United States of America 100, 10800–10805.
- Bush, M.B., Hansen, B.C.S., Rodbell, D.T., Seltzer, G.O., Young, K.R., León, B., Abbott, M.B., Silman, M.R., Gosling, W.D., 2005. A 17 000-year history of Andean climate and vegetation change from Laguna de Chochos, Peru. *Journal of Quaternary Science* 20, 703–714.
- Cárdenas, M.L., Gosling, W.D., Sherlock, S.C., Poole, I., Pennington, R.T., Mothes, P., 2011. The response of vegetation on the Andean flank in western Amazonia to Pleistocene climate change. *Science* 331, 1055–1058.
- Cartelle, C., 1994. Tempo passado: mamíferos do Pleistoceno em Minas Gerais. Acesita, Belo Horizonte, Brazil.
- Cartelle, C., De Iuliis, G., Pujos, F., 2008. A new species of Megalonychidae (Mammalia, Xenarthra) from the Quaternary of Poço Azul (Bahia, Brazil). *Comptes Rendus Palevol* 7, 335–346.
- Cartelle, C., Hartwig, W.C., 1996. A new extinct primate among the Pleistocene megafauna of Bahia, Brazil. *Proceedings of the National Academy of Sciences of the United States of America* 93, 6405–6409.
- Cione, A.L., Eduardo, P.T., Soibelzon, L., 2003. The Broken Zig-Zag: Late Cenozoic large mammal and tortoise extinction in South America. Revista del Museo Argentino de Ciencias Naturales 5, 1–19.
- Cione, A.L., Tonni, E.P., Soibelzon, L., 2009. Did humans cause the Late Pleistocene-Early Holocene mammalian extinctions in South America in a context of shrinking open areas? In: Haynes, G. (Ed.), *American Megafaunal Extinction at the End of the Pleistocene*. Springer, Dordrecht, the Netherlands, pp. 125–144.
- Cochrane, M.A., 2009. Fire in the tropics. In: *Tropical Fire Ecology: Climate Change, Land Use, and Ecosystem Dynamics*. Springer, Berlin, pp. 1–23.

- Colinvaux, P.A., De Oliveira, P.E., Moreno, E., 1999. Amazon Pollen Manual and Atlas. Hardwood Academic, Amsterdam.
- Colinvaux, P.A., De Oliveira, P.E., Moreno, J.E., Miller, M.C., Bush, M.B., 1996. A long pollen record from lowland Amazonia: forest and cooling in glacial times. *Science* 274, 85–88.
- Coltorti, M., Ficcarelli, G., Jahren, H., Espinosa, M.M., Rook, L., Torre, D., 1998. The last occurrence of Pleistocene megafauna in the Ecuadorian Andes. *Journal of South American Earth Sciences* 11, 581–586.
- Cooper, A., Turney, C., Hughen, K.A., Barry, W., McDonald, H.G., Bradshaw, C.J.A., 2015. Abrupt warming events drove Late Pleistocene Holarctic megafaunal turnover. *Science* 349, 1–8.
- Correa-Metrio, A., Bush, M.B., Hodell, D.A., Brenner, M., Escobar, J., Guilderson, T., 2012. The influence of abrupt climate change on the ice-age vegetation of the Central American lowlands. *Journal of Biogeography* 39, 497–509.
- Cruz, F.W., Burns, S.J., Jercinovic, M., Karmann, I., Sharp, W.D., Vuille, M., 2007. Evidence of rainfall variations in southern Brazil from trace element ratios (Mg/Ca and Sr/Ca) in a Late Pleistocene stalagmite. *Geochimica et Cosmochimica Acta* 71, 2250–2263.
- Cruz, F.W., Burns, S.J., Karmann, I., Sharp, W.D., Vuille, M., 2006. Reconstruction of regional atmospheric circulation features during the late Pleistocene in subtropical Brazil from oxygen isotope composition of speleothems. *Earth and Planetary Science Letters* 248, 495–507.
- Dantas, M.A.T., de Oliveira Porpino, K., Bauermann, S.G., do Nascimento Prata, A.P., Cozzuol, M.A., Kinoshita, A., Oliveira Barbosa, J.H., Baffa, O., 2011. Megafauna do Pleistoceno Superior de Sergipe, Brasil: Registros Taxonômicos e Cronológicos. Revista Brasileira de Paleontologia 14, 311–320.
- Dantas, M.A.T., Zucon, M.H., Ribeiro, A.M., 2005. Megafauna pleistocênica da Fazenda Elefante, Gararu, Sergipe, Brasil. Geociências 24, 277–287.
- Davis, O.K., 1987. Spores of the dung fungus *Sporormiella*: increased abundance in historic sediments and before Pleistocene megafaunal extinction. *Quaternary Research* 28, 290–294.
- Davis, O.K., Shafer, D.S., 2006. Sporormiella fungal spores, a palynological means of detecting herbivore density. Palaeogeography, Palaeoclimatology, Palaeoecology 237, 40–50.
- De Oliveira, P.E., 1992. A Palynological Record of Late Quaternary Vegetational and Climatic Change in Southeastern Brazil. PhD dissertation, Ohio State University, Columbus.
- Diamond, J.M., 1989. Quaternary megafaunal extinctions: variations on a theme by Paganini. *Journal of Archaeological Science* 16, 167–175.
- Dillehay, T.D., 1999. The Late Pleistocene cultures of South America. *Evolutionary Anthropology* 7, 206–216.
- Dillehay, T.D., Ocampo, C., Saavedra, J., Sawakuchi, A.O., Vega, R.M., Pino, M., Collins, M.B., et al., 2015. New archaeological evidence for an early human presence at Monte Verde, Chile. PLoS ONE 10, e0145471. http://dx.doi.org/10.1371/journal. pone.0141923.
- Dillehay, T.D., Ramírez, C., Pino, M., Collins, M.B., Rossen, J., Pino-Navarro, J.D., 2008. Monte Verde: seaweed, food, medicine, and the peopling of South America. *Science* 320, 784–786.
- Doughty, C.E., Faurby, S., Svenning, J.-C., 2016. The impact of the megafauna extinctions on savanna woody cover in South America. *Ecography* 39, 213–222.

- Doughty, C.E., Wolf, A., Malhi, Y., 2013. The legacy of the Pleistocene megafauna extinctions on nutrient availability in Amazonia. *Nature Geoscience* 6, 761–764.
- Dutra, G.M., Horta, L.S., Berbert-Born, M.L., 1998. Levantamento Espeleológico. In: *APA Carste de Lagoa Santa: patrimônio espeleológico, histórico e cultural*, Vol 3. CPRM/IBAMA, Bela Horizonte, Brazil, pp. 1–68.
- Faegri, K., Iversen, J., 1989. Textbook of Pollen Analysis. 4th ed. Blackburn Press, Caldwell, NJ.
- Fariña, R.A., Castilla, R., 2007. Earliest evidence for humanmegafauna interaction in the Americas. *British Archaeological Reports International Series* 1627, 31–34.
- Feathers, J., Kipnis, R., Piló, L., Arroyo-Kalin, M., Coblentz, D., 2010. How old is Luzia? Luminescence dating and stratigraphic integrity at Lapa Vermelha, Lagoa Santa, Brazil. *Geoarchaeology* 25, 395–436.
- Feeley, K.E., Terborgh, J.W., 2005. The effects of herbivore density on soil nutrients and tree growth in tropical forest fragments. *Ecology* 86, 116–124.
- Feranec, R.S., Miller, N.G., Lothrop, J.C., Graham, R.W., 2011. The *Sporormiella* proxy and end-Pleistocene megafaunal extinction: a perspective. *Quaternary International* 245, 333–338.
- Fiedel, S., 2009. Sudden deaths: the chronology of terminal Pleistocene megafaunal extinction terminal Pleistocene extinction.
 In: Haynes, G. (Ed.), American Megafaunal Extinction at the End of the Pleistocene.
 Springer, Dordrecht, the Netherlands, pp. 21–37.
- Firestone, R.B., West, A., Kennett, J.P., Becker, L., Bunch, T.E., Revay, Z.S., Schultz, P.H., et al., 2007. Evidence for an extraterrestrial impact 12,900 years ago that contributed to the megafaunal extinctions and the Younger Dryas cooling. Proceedings of the National Academy of Sciences of the United States of America 104, 16016–16021.
- Garreaud, R.D., 2000. Cold air incursions over subtropical South America: mean structure and dynamics. *Monthly Weather Review* 128, 2544–2559.
- Ghilardi, A.M., Fernandes, M.A., Bichuette, M.E., 2011. Megafauna from the Late Pleistocene-Holocene deposits of the Upper Ribeira karst area, southeast Brazil. *Quaternary International* 245, 369–378.
- Gill, J.L., Mclauchlan, K.K., Skibbe, A.M., Goring, S., Zirbel, C.R., Williams, J.W., 2013. Linking abundances of the dung fungus Sporormiella to the density of bison: implications for assessing grazing by megaherbivores in palaeorecords. Journal of Ecology 101, 1125–1136.
- Gill, J.L., Williams, J.W., Jackson, S.T., Donnelly, J.P., Schellinger, G.C., 2012. Climatic and megaherbivory controls on late-glacial vegetation dynamics: a new, high-resolution, multi-proxy record from Silver Lake, Ohio. *Quaternary Science Reviews* 34, 66–80
- Gill, J.L., Williams, J.W., Jackson, S.T., Lininger, K.B., Robinson, G.S., 2009. Pleistocene megafaunal collapse, novel plant communities, and enhanced fire regimes in North America. *Science* 326, 1100–1103.
- Giombini, M.I., Bravo, S.P., Tosto, D.S., 2016. The key role of the largest extant neotropical frugivore (*Tapirus terrestris*) in promoting admixture of plant genotypes across the landscape. *Biotropica* 48, 499–508.
- Gribel, R., Hay, J.D., 1993. Pollination ecology of *Caryocar brasiliense* (Caryocaraceae) in central Brazil cerrado vegetation. *Journal of Tropical Ecology* 9, 199–211.
- Guimarães, P.R., Galetti, M., Jordano, P., 2008. Seed dispersal anachronisms: rethinking the fruits extinct megafauna ate. *PLoS ONE* 3, e1745. http://dx.doi.org/10.1371/journal.pone.0001745.

- Haberzettl, T., Corbella, H., Fey, M., Janssen, S., Lücke, A., Mayr, C., Ohlendorf, C., Schäbitz, F., Schleser, G.H., Wille, M., 2007. Lateglacial and Holocene wet–dry cycles in southern Patagonia: chronology, sedimentology and geochemistry of a lacustrine record from Laguna Potrok Aike, Argentina. *Holocene* 17, 297–310.
- Hammer, Ø., Harper, D.A.T., Ryan, P.D., 2001. PAST: paleontological statistics software package for education and data analysis. Palaeontologia Electronica 4, 4. http://palaeo-electronica.org/2001 1/past/issue1 01.htm.
- Harrison, S.P., Sanchez Goni, M.F., 2010. Global patterns of vegetation response to millennial-scale variability and rapid climate change during the last glacial period. *Quaternary Science Reviews* 29, 2957–2980.
- Hermanowski, B., da Costa, M.L., Behling, H., 2012. Environmental changes in southeastern Amazonia during the last 25,000 yr revealed from a paleoecological record. *Quaternary Research* 77, 138–148.
- Hooghiemstra, H., Van der Hammen, T., 2004. Quaternary Ice-Age dynamics in the Colombian Andes: developing an understanding of our legacy. *Philosophical Transactions of the Royal Society B: Biological Sciences* 359, 173–181.
- Hubbe, A., Hubbe, M., Neves, W., 2007. Early Holocene survival of megafauna in South America. *Journal of Biogeography* 34, 1642–1646.
- Hubbe, A., Hubbe, M., Neves, W.A., 2009. New Late-Pleistocene dates for the extinct megafauna of Lagoa Santa, Brazil. *Current Research in the Pleistocene* 26, 154–156.
- Hubbe, A., Hubbe, M., Neves, W.A., 2013. The Brazilian megamastofauna of the Pleistocene/Holocene transition and its relationship with the early human settlement of the continent. *Earth-Science Reviews* 118, 1–10.
- Iob, G., Vieira, E.M., 2008. Seed predation of *Araucaria angustifolia* (Araucariaceae) in the Brazilian Araucaria Forest: influence of deposition site and comparative role of small and "large" mammals. *Plant Ecology* 198, 185–196.
- Jansen, P.A., Hirsch, B.T., Emsens, W.-J., Zamora-Gutierrez, V., Wikelski, M., Kays, R., 2012. Thieving rodents as substitute dispersers of megafaunal seeds. Proceedings of the National Academy of Sciences of the United States of America 109, 12610–12615.
- Janzen, D.H., Martin, P.S., 1982. Neotropical anachronisms: the fruits the gomphotheres ate. Science 215, 19–27.
- Kerr, R.A., 2007. Mammoth-killer impact gets mixed reception from earth scientists. Science 316, 1264–1265.
- Kilpatrick, A.M., Briggs, C.J., Daszak, P., 2010. The ecology and impact of chytridiomycosis: an emerging disease of amphibians. *Trends in Ecology and Evolution* 25, 109–118.
- Knapp, A.K., Blair, J.M., Briggs, J.M., Collins, S.L., Hartnett, D.C., Johnson, L.C., Towne, E.G., 1999. The keystone role of bison in North American tallgrass prairie: bison increase habitat heterogeneity and alter a broad array of plant, community, and ecosystem processes. *Bioscience* 49, 39–50.
- Koch, P.L., Barnosky, A.D., 2006. Late Quaternary extinctions: state of the debate. Annual Review of Ecology, Evolution, and Systematics 37, 215–250.
- Ledru, M., 1993. Late Quaternary environmental and climatic changes in central Brazil. *Quaternary Research* 39, 90–98.
- Ledru, M., Braga, S., Soubis, F., Fournier, M., Martin, L., Suguio, K., Turcq, B., 1996. The last 50,000 years in the Neotropics (southern Brazil): evolution of vegetation and climate. *Palaeogeography*, *Palaeoclimatology*, *Palaeoecology* 123, 239–257.

Ledru, M., Montade, V., Cedex, M., Cedex, M., Pratique, E., 2015.
Long-term spatial changes in the distribution of the Brazilian Atlantic forest. *Biotropica* 48, 159–169.

- Ledru, M., Mourguiart, P., Ceccantini, G., Turcq, B., Sifeddine, A., 2002. Tropical climates in the game of two hemispheres revealed by abrupt climatic change. *Geology* 30, 275–278.
- Lessa, G., Cartelle, C., Faria, H.D., Gonçalves, P.R., 1998. Novos achados de mamíferos carnívoros do Pleistoceno final - Holoceno em grutas calcárias do Estado da Bahia. *Acta Geológica Leopoldensia* 46/47, 157–169.
- Lima-Ribeiro, M.S., Nogués-Bravo, D., Terribile, L.C., Batra, P., Diniz-Filho, J.A.F., 2013. Climate and humans set the place and time of Proboscidean extinction in late Quaternary of South America. *Palaeogeography, Palaeoclimatology, Palaeoecology* 392, 546–556.
- Long, A., Martin, P.S., Lagiglia, H.A., 1998. Ground sloth extinction and human occupation at Gruta del Indio, Argentina. *Radiocarbon* 40, 693–700.
- Lopes, R.P., Buchmann, F.S.C., Caron, F., Itusarry, M.E.G.S., 2009. Barrancas Fossilíferas do Arroio Chuí, RS: Importante megafauna pleistocênica no extremo sul do Brasil. In: Winge, M., Schobbenhaus, C., Souza, C.R.G., Fernandes, A. C.S., Queiroz, E.T., Berbert-Born, M., Campos, D.A. (Eds.), Sítios Geológicos e Paleontológicos do Brasil 2. CPRM, Brasília, pp. 355–362.
- Lucas, T.P.B., Abreu, M.L., 2004. Caracterização climática dos padrões de ventos associados a eventos extremos de precipitação em Belo Horizonte-MG. *Cadernos de Geografia* 14, 135–152.
- Lund, P.W., 1844. Carta escripta de Lagoa Santa a 21 de abril de 1844. Revista do Instituto Histórico e Geográfico Brasileiro 6, 334–342.
- Marengo, J.A., 1995. Interannual variability of deep convection over the tropical South American sector as deduced from ISCCP C2 data. *International Journal of Climatology* 15, 995–1010.
- Marinho Silva, F., Cordeiro Filgueiras, C.F., Franca Barreto, A.M., Oliveira, E.V., 2010. Mamíferos do Pleistoceno Superior de Afrânio, Pernambuco, nordeste do Brasil. *Quaternary and Environmental Geosciences* 2, 1–11.
- Martin, P.S., 1973. The discovery of America. *Science* 179, 969–974.
- McManus, J.F., Francois, R., Gherardi, J.-M., Keigwin, L.D., Brown-Leger, S., 2004. Collapse and rapid resumption of Atlantic meridional circulation linked to deglacial climate changes. *Nature* 428, 834–837.
- Metcalf, J.L., Turney, C., Barnett, R., Martin, F., Bray, S.C., Vilstrup, J.T., Orlando, L., et al., 2016. Synergistic roles of climate warming and human occupation in Patagonian megafaunal extinctions during the Last Deglaciation. *Science Advances* 2, e1501682. http://dx.doi.org/10.1126/sciadv.1501682.
- Moreno, P.I., Jacobson, G.L., Lowell, T.V., Denton, G.H., 2001. Interhemispheric climate links revealed by a late-glacial cooling episode in southern Chile. *Nature* 409, 804–808.
- Mosimann, J.E., Martin, P.S., 1975. Simulating overkill by Paleoindians. *American Scientist* 63, 304–313.
- Neves, W.A., Hubbe, M., 2005. Cranial morphology of early Americans from Lagoa Santa, Brazil: implications for the settlement of the New World. Proceedings of the National Academy of Sciences of the United States of America 102, 18309–18314.
- Neves, W.A., Pilo, L.B., 2003. Solving Lund's dilemma: new AMS dates confirm that humans and megafauna coexisted at Lagoa Santa. *Current Research in the Pleistocene* 20, 57–62.

- Neves, W.A., Powell, J.F., Prous, A., Ozolins, E.G., Blum, M., 1999. Lapa Vermelha IV Hominid 1: morphological affinities of the earliest known American. *Genetics and Molecular Biology* 22, 461–469.
- Neves, W.A., Prous, A., González-José, R., Kipnis, R., Powell, J., 2003. Early Holocene human skeletal remains from Santana do Riacho, Brazil: implications for the settlement of the New World. *Journal of Human Evolution* 45, 19–42.
- Nimer, E., 1989. *Climatologia do Brasil*. IBGE, Departamento de Recursos Naturais e Estudos Ambientais, Rio de Janeiro, Brazil.
- Oksanen, J., Kindt, R., Legendre, P., O'Hara, B., Simpson, G.L., Solymos, P., Stevens, M.H.H., Wagner, H., 2007. *The vegan Package: Community Ecology Package*. R Foundation for Statistical Computing, Vienna.
- Overpeck, J.T., Webb, R.S., Webb, T., III, 1992. Mapping eastern North American vegetation change of the past 18 ka: no-analogs and the future. *Geology* 20, 1071–1074.
- Owen-Smith, N., 1987. Pleistocene extinctions: the pivotal role of megaherbivores. *Paleobiology* 13, 351–362.
- Parnell, A., 2016. Behron: Radiocarbon Dating, Age-Depth Modelling, Relative Sea Level Rate Estimation, and Nonparametric Phase Modelling. R package version 4.1.1; 2015. R Foundation for Statistical Computing, Vienna.
- Pedro, J.B., Bostock, H.C., Bitz, C.M., He, F., Vandergoes, M.J., Steig, E.J., Chase, B.M., et al., 2015. The spatial extent and dynamics of the Antarctic Cold Reversal. *Nature Geoscience* 9, 51–55.
- Pedro, J.B., Van Ommen, T.D., Rasmussen, S.O., Morgan, V.I., Chappellaz, J., Moy, A.D., Masson-Delmotte, V., Delmotte, M., 2011. The last deglaciation: timing the bipolar seesaw. *Climate of the Past* 7, 671–683.
- Pessenda, L.C.R., De Oliveira, P.E., Mofatto, M., Medeiros, V.B., Garcia, R.J.F., Aravena, R., Bendassoli, J.A., Leite, A.Z., Saad, A.R., Etchebehere, M.L., 2009. The evolution of a tropical rainforest/grassland mosaic in southeastern Brazil since 28,000 ¹⁴C yr BP based on carbon isotopes and pollen records. *Quaternary Research* 71, 437–452.
- Pires, M.M., Galetti, M., Donatti, C.I., Pizo, M.A., Dirzo, R., Guimarães, P.R., 2014. Reconstructing past ecological networks: the reconfiguration of seed-dispersal interactions after megafaunal extinction. *Oecologia* 175, 1247–1256.
- Politis, G., Prado, J.L., Beukens, R.P., 1995. The human impact in Pleistocene-Holocene extinctions in South America: the Pampean case. In: Johnson, E. (Ed.), Ancient Peoples and Landscapes. Museum of Texas Tech University, Lubbock, pp. 187–205.
- Prado, J.L., Martinez-Maza, C., Alberdi, M.T., 2015. Megafauna extinction in South America: a new chronology for the Argentine Pampas. *Palaeogeography*, *Palaeoclimatology*, *Palaeoecology* 425, 41–49.
- Raczka, M.F., Bush, M.B., Folcik, A.M., Mcmichael, C.H., 2016. Sporormiella as a tool for detecting the presence of large herbivores in the Neotropics. Biota Neotropica 16, e20150090. http://dx.doi.org/10.1590/1676-0611-BN-2015-0090.
- Raczka, M.F., De Oliveira, P.E., Bush, M., McMichael, C.H., 2013. Two paleoecological histories spanning the period of human settlement in southeastern Brazil. *Journal of Quaternary Science* 28, 144–151.
- Raper, D., Bush, M., 2009. A test of *Sporormiella* representation as a predictor of megaherbivore presence and abundance. *Quaternary Research* 71, 490–496.

- R Core Team, 2015. R: A Language and Environment for Statistical Computing. R Foundation for Statistical Computing, Vienna.
- Ripple, W.J., Van Valkenburgh, B., 2010. Linking top-down forces to the Pleistocene megafaunal extinctions. *Bioscience* 60, 516–526.
- Robinson, G.S., Pigott Burney, L., Burney, D.A., Louis, T., Biological, C., 2005. Landscape paleoecology and megafaunal extinction in southeastern New York State. *Ecological Mono*graphs 75, 295–315.
- Rozas-Dávila, A., Valencia, B.G., Bush, M.B., 2016. The functional extinction of Andean megafauna. *Ecology* 97, 2533–2539.
- Salgado-Labouriau, M.L., Casseti, V., Ferraz-Vicentini, K.R., Martin, L., Soubiès, F., Suguio, K., Turcq, B., 1997. Late Quaternary vegetational and climatic changes in cerrado and palm swamp from central Brazil. *Palaeogeography, Palaeoclimato-logy, Palaeoecology* 128, 215–226.
- Seltzer, G.O., Rodbell, D.T., Baker, P.A., Fritz, S.C., Tapia, P.M., Rowe, H.D., Dunbar, R.B., 2002. Early warming of tropical South America at the last glacial-interglacial transition. *Science* 296, 1685–1686.
- Sridhara, S., McConkey, K., Prasad, S., Corlett, R.T., 2016. Frugivory and seed dispersal by large herbivores of Asia. In: Ahrestani, F.S., Sankaran, M. (Eds.), *The Ecology of Large Herbivores in South and Southeast Asia*. Springer, Dordrecht, the Netherlands, pp. 121–150.
- Steadman, D.W., Martin, P.S., MacPhee, R.D.E., Jull, A.J.T., McDonald, H.G., Woods, C.A., Iturralde-Vinent, M., Hodgins, G.W.L., 2005. Asynchronous extinction of late Quaternary sloths on continents and islands. *Proceedings of the National Academy of Sciences of the United States of America* 102, 11763–11768.
- Stevens, W.K., 1997. Disease is new suspect in ancient extinctions. New York Times, April 29. http://www.nytimes.com/1997/04/ 29/science/disease-is-new-suspect-in-ancient-extinctions.html.
- Stockmarr, J., 1971. Tablets with spores used in absolute pollen analysis. *Pollen et Spores* 13, 615–621.
- Stuart, S.N., Chanson, J.S., Cox, N.A., Young, B.E., Rodrigues, A.S.L., Fischman, D.L., Waller, R.W., 2004. Status and trends of amphibian declines and extinctions worldwide. *Science* 306, 1783–1786.
- Stute, M., Forster, M., Frischkorn, H., Serejo, A., Clark, J.F., Schlosser, P., Broecker, W.S., Bonani, G., 1995. Cooling of tropical Brazil (5 degrees C) during the last glacial maximum. *Science* 269, 379–383.
- Urrego, D.H., Bush, M.B., Silman, M.R., 2010. A long history of cloud and forest migration from Lake Consuelo, Peru. *Quaternary Research* 73, 364–373.
- Valencia, B.G., Urrego, D.H., Silman, M.R., Bush, M.B., 2010.From ice age to modern: a record of landscape change in an Andean cloud forest. *Journal of Biogeography* 37, 1637–1647.
- van der Kaars, S., Miller, G.H., Turney, C.S.M., Cook, E.J., Nürnberg, D., Schönfeld, J., Kershaw, A.P., Lehman, S.J., 2017. Humans rather than climate the primary cause of Pleistocene megafaunal extinction in Australia. *Nature Communications* 8, 14142. http://dx.doi.org/10.1038/ncomms14142.
- Velásquez-R., C.A., Hooghiemstra, H., 2013. Pollen-based 17-kyr forest dynamics and climate change from the Western Cordillera of Colombia; no-analogue associations and temporarily lost biomes. Review of Palaeobotany and Palynology 194, 38–49.
- Villavicencio, N.A., Lindsey, E.L., Martin, F.M., Borrero, L.A., Moreno, P.I., Marshall, C.R., Barnosky, A.D., 2016. Combination of humans, climate, and vegetation change triggered Late Quaternary megafauna extinction in the Última Esperanza region, southern Patagonia, Chile. *Ecography* 39, 125–140.

Wanderley, M.G.L., Shepherd, G.J., Giulieti, A.M., 2001. Flora fanerogâmica do Estado de São Paulo. Vol. 1, Poaceae. FAPESP/ Editora Hucitec, São Paulo, Brazil.

- Warming, E., Ferri, M.G., 1973. *Lagoa Santa e a vegetação de cerrados brasileiros*. Editora da Universidade de São Paulo, São Paulo, Brazil.
- Weinstock, J., Shapiro, B., Prieto, A., Marín, J.C., González, B.A., Gilbert, M.T.P., Willerslev, E., 2009. The Late Pleistocene distribution of vicuñas (*Vicugna vicugna*) and the "extinction" of the gracile llama ("*Lama gracilis*"): new molecular data. *Quaternary Science Reviews* 28, 1369–1373.
- Whitney, B.S., Mayle, F.E., Punyasena, S.W., Fitzpatrick, K.A., Burn, M.J., Guillen, R., Chavez, E., Mann, D., Pennington, R.T., Metcalfe, S.E., 2011. A 45 kyr palaeoclimate record from the lowland interior of tropical South America. *Palaeogeography, Palaeoclimatology, Palaeoecology* 307, 177–192.

- Williams, J.W., Jackson, S.T., 2007. Novel climates, no-analog communities, and ecological surprises. Frontiers in Ecology and the Environment 5, 475–482.
- Wood, J.R., Wilmshurst, J.M., 2012. Wetland soil moisture complicates the use of *Sporormiella* to trace past herbivore populations. *Journal of Quaternary Science* 27, 254–259.
- Wroe, S., Field, J., Fullagar, R., Jermiin, L.S., 2004. Megafaunal extinction in the late Quaternary and the global overkill hypothesis. Alcheringa: An Australasian Journal of Palaeontology 28, 291–331.
- Wyatt, J.L., Silman, M.R., 2004. Distance-dependence in two Amazonian palms: effects of spatial and temporal variation in seed predator communities. *Oecologia* 140, 26–35.
- Young, H.S., McCauley, D.J., Galetti, M., Dirzo, R., 2016. Patterns, causes and consequences of Anthropocene defaunation. *Annual Review of Ecology, Evolution, and Systematics* 47, 333–358.